

African Journal of Agriculture ISSN 2375-1134 Vol. 10 (1), pp. 001-008, January, 2023. Available online at www.internationalscholarsjournals.org © International Scholars Journals

Author(s) retain the copyright of this article.

Full Length Research Paper

The Inhibition Effect of Thyme and Coriander Essential Oils on of *Campylobacter Jejuni* and Some of Their Virulence Genes on Chicken Burger and Chicken Shawerma Products

Nagwa Thabet Elsharawy

Biology Department, Faculty of Sciences, University of Jeddah, Jeddah, Saudi Arabia Dept. of Food Hygiene, Faculty of Vet. Med., New Valley Branch, Assiut University, Egypt Author's Email: dr.nagwa2004@yahoo.com

Accepted 10 August, 2022

Microbial food-borne illness are widespread around the world. Campylobacter jejuni considering one of the most common contaminant of chicken meat products. This study aimed to; evaluate the uses of (coriander and thyme) extracts (EOs) in different methods when added to the popular chicken meat products; chicken burgers and chicken shawerma and storage at 4±1 °C for 14 days against C. jejuni pathogenicity such as; (Iam) and (virB11)virulence genes.100 grams of dried leaves and seeds of coriander and thyme water extracted. C. jejuni, (lam) and (virB11) were collected, enrichment to determine antimicrobial activity by sensitivity test of thyme and coriander EOs compared with ciprofloxacin. 7 kilograms of chicken (burger and shawerma) mixed with 1%,2%,3% concentrations of coriander or/and thyme and control samples. Results revealed that negative effect of EO against C. jejuni, with 2cm inhibition zone around the disc immersed by 3% thyme EO and 4 cm inhibition zone around mixture of coriander and thyme Eos disc. The higher level of C. jejuni were observed on control (untreated) different chicken samples then C. jejuni and(lam & VirB11) genes level decreased gradually from 1% conc. Until reach the highest inhibition effect on 3% thyme EO treated. The mixture between both types of EOs 3% concentration. The effect was nearly similar on both types of chicken products (chicken burger & chicken shawerma). In conclusion, this survey revealed that thyme and coriander EOs mixture can be used to stop the growth of campylobacter jejuni and some C. jejuni (lam & VirB11) virulence genes as Gram -ve bacteria especially in high concentration in vitro conditions and may be suitable for preventing the foodborne disease especially in highly perishable food. Further research needed for study and enhancement the application of other herbs essential oils.

Keywords: Natural preservatives, VirB11, Chicken meat, food poisoning, Thyme, Sensitivity Test.

INTRODUCTION

Nowadays, there is highly interesting of consciousness between almost consumers to consume food with high nutritional value, with natural preservatives and free from chemical preservatives and any microbial hazards. Chicken meat industry is the biggest supplier of acceptable animal protein with high meat yield, low shrinkage in cooking and great source of amino acids, vitamins and minerals for human utilization as chicken meat (Schonfeldt and Gibson, 2008; Hassanin et. al., 2014; Thanissery, et. al., 2014; Chelebi et. al., 2015 and Oulkeir, et. al., 2017).

The preservatives effect of different herbs and spice essential oils' (EOs) appear as; antioxidant and antimicrobial properties which inhibit food pathogen and spoilage microorganisms as well as enhancing the flavor and odor of the food. In addition to be safer, more healthy and less subject to hazards than food containing artificial food additives specially in meat which is highly susceptible to microbial growth such as different meat types, which consider favorable media for spoilage and food borne diseases in human, resulting in serious health problems(El-Dosoky, et. al., 2018).

C. jejuni is the major pathogen causing foodborne diseases worldwide (Scallan, et. al., 2011). The incident of C. jejuni is one of the most common causes of bacterial enteritis in human. Poultry products play an important role in transmission of Campylobacter bacteria to humans (Berrang, et. al., 2001). Campylobacter is most often detected in fresh broiler meat and in the EU the prevalence of these bacteria in broiler carcasses identified at the retail level varied from 3.1% to 58.8%, depending on the Member State (Datta, et. al., 2003). Several studies showed that certain bacterial factors are essential for the pathogenesis of C. jejuni including the motility and adherence to intestinal mucosa, capability of the bacteria to invade enterocytes as well as toxin production (Nuijten, et. al., 2000 and Dasti, et. al., 2003). Recently, some genes have been recognized as responsible for the expression of pathogenicity such as; invasion associated markers (lam), virB11 and genes which are genetic markers for C. jejuni (APHA, 2002). The iam gene has isolated from two important hosts, chickens and humans (Korsak, et. al., 2004).

Spices are aromatic plant utilized in different food dishes all over the world for improving taste and preserving by antimicrobial properties. Spices may have more effectiveness than antibiotics which may developed resistance against it. In some cases addition of different spices have the synergistic effect which be higher antimicrobial effectiveness but also mixing of other extracts may have antagonistic or equal effects. Coriander (*Coriandrum sativum L.*), is a soft growing plant about 50 cm tall and has potent volatile leaf oil and a stronger aroma which have a different taste from the seeds. Its flavor diminished by gain or loss temperature and there

were it usually consumed raw. Raw coriander leaves are 92% water, 4% carbohydrates, 2% protein, and less than 1% fat in addition to its high content in vitamin;(A, C,K) with dietary fiber, and many minerals; (calcium, selenium, iron, magnesium and manganese). Thyme is an aromatic green herb characterized by its aromatic flavor. Thyme retains its flavor on drying better than many other herbs. Oil of thyme, the essential oil of common thyme (Thymus vulgaris), contains 20-54% thymol (Ibrahim, and El-Shehawy, 2013). Thyme essential oil also contains a range of additional compounds, such as p-cymene, myrcene, borneol, and linalool(Friedman et al., 2002). Thymol, an antiseptic, is an active ingredient in various commercially produced mouthwashes such as Listerine(Grieve, 2011). Before the advent of modern antibiotics, oil of thyme was used to medicate bandages(Pierce, 1999 and Ramsewak, et. al., 2003).

The objective of the present study was to; evaluate the uses of (coriander and thyme) extracts (EOs) in different methods; (1%, 2% and 3%) when they added to some popular chicken meat products; chicken burgers and chicken shawerma and storage at 4±1 °C for 14 days against *C. jejuni* pathogenicity such as invasion associated markers (*lam*) genes and *virB11* which are genetic markers for *C. jejuni*.

MATERIAL AND METHODS

1. Essential Oil Extraction (AOAC, 2005)

The extraction of coriander and thyme essential oils by; 100 grams of dried leaves and seeds of coriander and thyme dipped in 400ml cold distilled water in hydro-distilled for 3 hours using a Clevenger type apparatus. The collected oils dried by passing over anhydrous sodium sulfate on a filter paper (Whatman No.1) in a glass funnel. The oils were stored in a sealed glass bottle at 4°c until subsequent tests. The extracted oils from thyme and coriander added to meat products (chicken burger and chicken shawerma) at 5 different methods; (ii) control sampling, iii) 1%. (iii) 2% concentrations and (iv) 3% concentration(v/w).

2. Campylobacter jejuni isolates(Banes-Marshall, et. al., 2001)

C. jejuni (RM1221, 11601MD) were collected from chicken skin and intestine of turkey respectively. The organisms were enrichment under microaerobic conditions in Muller Hinton broth at 42°C/24 h to obtain 10⁷ cfu/mL. then strains were cultured under microaerobic condition on Muller Hinton agar plates. Disc Diffusion Method used to determine antimicrobial activity according to the zone of

Table (1): Primers sequ	iences, target genes	. amplicon sizes and	annealing temperat	ure of PCR reactions.
	,	,	a 5 b	

Target	Primers sequences	Amplified	Annealing	Reference	
gene	(5` to 3`)	segment (bp)			
flaA	AATAAAAATGCTGATAAAACAGGTG	855	53°C	Datta et al., 2003	
	TACCGAACCAATGTCTGCTCTGATT				
VirB11	TCTTGTGAGTTGCCTTACCCCTTTT	494	53°C		
	CCTGCGTGTCCTGTGTTATTTACCC				
iam	GCGCAAATATTATCACCC	518	46°C	Wieczorek et al., 2012	
	TTCACGACTACTATGCGG				

inhibition measurement. Sterile filter paper discs (6.0 mm diameter) were soaked with 12 µL of individual undiluted thyme oil &/or coriander oil) and placed on the surface of inoculated agar plates. All plates were left at room temperature for 30 min to allow diffusion of oil before inverting the plates for incubation under microaerobic conditions at 42°C/48 h. Control plates lacked exposure to any EO. Two plates were free from any EO, 2 discs contained 12 µL of thyme EO, another 2 discs contained 12 µL of coriander EO, 2 discs contained mixing of (6 µL coriander EO and 6 µL thyme EO respectively) and 2 discs of ciprofloxacin (one of fluoroguinolone antibiotics family which considering the antibiotics of choice against C. jejuni.) Minimum inhibitory concentration (MIC) or minimum bactericidal concentration (MBC) of coriander, thyme and their mix was determined using a macro-broth dilution technique. Serial 2-fold dilutions of the EO were made in tubes using BHI broth for Muller Hinton broth for Campylobacter, in a total volume of 1mL, 2 mL & 3 mL of dimethyl sulfoxide was added to increase the solubility of the EO. Overnight broth cultures (0.1 mL, 0.2 mL& 0.3 mL of 10^{7} – 10^{8} cfu/ mL) of Campylobacter were then added to the tubes which incubated at 42°C/48 h. under microaerobic conditions then determined the inhibition. Results are reported as mean values from 2 replicate trials with each dilution used.

3. Meat Samples Preparation

7 kilograms of chicken meat products as following; (3.50 Kg chicken burger and 3.50 Kg chicken shawerma). 3.50 kilograms of chicken burger divided as following; ⁽ⁱ⁾750 gm mixed with 1% concentrations of coriander or/and thyme (250 gm for each), ⁽ⁱⁱ⁾750 gm mixed with 2% concentrations of coriander or/and thyme (250 gm for each) and ⁽ⁱⁱⁱ⁾750 gm mixed with 3% concentrations of coriander or/and thyme (250 gm for each). ^(iv)1000 gm control chicken burger and chicken shawerma (500 gm for each).

4. Microbiological Quality (APHA, 1992)

Samples homogenized in a Seward stomacher (400R/UK) and serial dilutions (10⁻¹) then samples inoculated in Preston enrichment broth were incubated at 37°C/ 24 hours, then 0.1 ml of the broth was streaked onto modified Campylobacter selective agar base Cefoperazone Charcoal Desoxycolate Agar (Oxoid) containing antibiotic supplement (Oxoid) at 42°C for 48 hours under microaerophilic conditions (5% O₂, 10% CO₂, and 85% N₂) using Campylobacter gas generating kits (Oxoid) (Quinn et al., 1994). Examined microscopically by Gram's stain to observe the morphological arrangement and staining reaction and pure cultures of the isolates were biochemically identified using catalase test, oxidase test, urea hydrolysis test, hydrogen sulphide (H₂S) production. citrate utilization test and rapid hippurate hydrolysis test according to Quinn et al.(1994). 10 pure positive isolates for C. jejuni further enterotoxins and pathogenicity gene identification by PCR according to primer in table (no. 1).

5. Statistical Analysis (GraphPad Instant, 2009): The statistical program, GraphPad Instant version 3 for window, was used for determination of means, the analysis of variance between the different data and treatment in this study were determined using standard error and analysis of variance (P < 0.05).

RESULTS

1. Effect of Different Coriander and/or Thyme EOs Concentration against Campylobacter *jejuni* in comparing with ciprofloxacin in Sensitivity Test: Photos (1, 2 & 3) which declared the different inhibition zones on sensitivity test against *C. jejuni* using different concentrations of coriander EO and/or thyme EOs as following: the 1st photo describe the completely negative effect of all concentration of coriander EO against *C. jejuni* while the 2nd photo viewed clear inhibition zone about 2cm in diameter around the disc immersed by 3% thyme EO while nearly absent of inhibition zone around the other

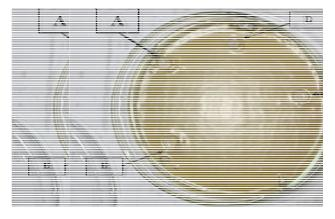


Photo (1): Effect of Different Coriander Concentration against Campylobacter jejuni

- No inhibition zonne around the disc containing 3% coriander EO A) B) C) D)
- No inhibition zonne around the disc containing 2% coriander EO
- No inhibition zonne around the disc containing 1% coriander EO No inhibition zonne around the control disc.

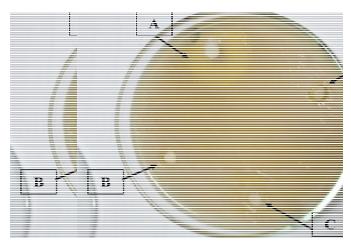


Photo (2): Effect of Different Thyme Concentration against Campylobacter *jejuni*A) About 2 cm inhibition zone around the disc containing 3% Thyme EO
B) No inhibition zonne around the disc containing 2% Thyme EO
C) No inhibition zonne around the disc containing 1% Thyme EO

- A) B) C) D) No inhibition zonne around the control disc.

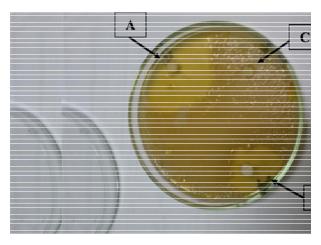


Photo (3): Comparison between the Effect of Coriander Thyme Mixture and Ciproflloxacin against Campylobacter jejuni

- A) About 4 cm inhibition zone around the disc containing Coriander EO & Thyme EOO Mixture
- B) About 2 cm inhibition zone around the Ciprofloxacin disc
- C) No inhibition zonne around the control disc.

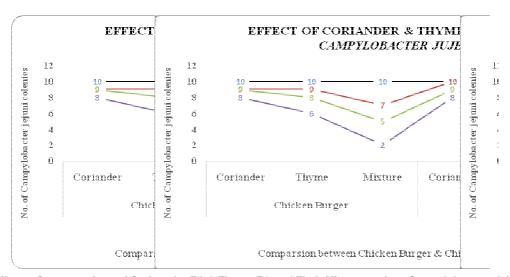


Figure (1): Effect of Different Concentrations of Coriaander EO & Thyme EO and Their Mixture against Campylobaccter jejuni

concentrations of thyme EO. The 3rdphotorepresented the very wide clear zone (about 4 cm) in diametter around the disc immersed with the mixture of coriander and thyme EO followed by narrower inhibition zone (about 3 cm) in diameter surrounded ciprofloxacin disc (one of fluoroquinolone antibiotics family which coonsidering the antibiotics of choice against *C. jejuni.*) while there weren't any inhibition zone around the control (plan) disc.

2. Effect of Different Concentrations of Coriander EO & Thyme EO and Their Mixture against Caampylobacter jejuni: Figure (1) illustrated the different reduuction effect of different concentrations of coriander EO &/or thyme EO as following; The higher level of C. jejuni were observed on control (untreated) different chicken samples then C. jejuni

level decreased gradually from 1% conc. Until reach the highest inhibition effect on 3% thyme EO treated. The mixture between both types of EOs specially when used by 3% concentration. The effect was nearly similar on both types of chicken products (chhicken burger & chicken shawerma) as following; the numbers of colonies were about 10% colonies in all control samples while addition of 1%, 2%, 3% of coriander EO reeduced the no. of colonies to; 9%, 9%, 8% respectively in chicken burger and 10%, 9%, 8% colonies respectively inn chicken shawerma. The addition of 1%, 2%, 3% of thym e EO were more effective on reduction of the no. of colonies to; 9%, 8%, 6% respectively in chicken burger and 8%, 7%, 6% colonies respectively in chicken shawwerma. The best results

Table (2): Effect of Coriander EO & Thyme EO and Their Mixture by Different Concentrations against Campylobacter jejuni virulence genes

Treatment	lam			VirB11		
	Coriander	Thyme	Mixture	Coriander	Thyme	Mixture
Control	3%	3%	3%	3%	3%	3%
1%	3%	3%	1%	3%	3%	2%
2%	3%	3%	1%	3%	2%	1%
3%	3%	2%	0%	3%	2%	0%

observed by mixing between both types of EOs by 1%, 2%, 3% concentration on the samples as following; 7%, 5%, 2% respectively in chicken burger and 8%, 4%, 2% respectively in chicken shawerma.

3. Effect of Different Concentrations of Coriander EO & Thyme EO and Their Mixture against Campylobacter jejuni virulence genes: Table (2) declared the different inhibition effect of different concentrations of coriander EO &/or thyme EO on 2 major food posing causes of C. jejuni (lam & VirB11) virulence genes. From the table (2) it's completely clear that coriander EO hasn't any effect on C. jejuni (lam &/or VirB11) virulence genes while addition of thyme EO inhibit C. jejuni (lam & VirB11) virulence genes as following; from 3% in control, 1% & 2% concentrations samples to 2% on (lam) only when use by 3% thyme EO concentration and from 3% in control, 1% concentration samples to 2% of (Vir B11) virulence genes after addition of thyme EO by 2% & 3% concentrations. While the best results recorded by using of mixture between both EOs which were as following; (lam) virulence genes reduced from 3% in control samples to 1% in case of 1% & 2% concentrations and complete inhibition observed on samples treated by 3% of both EOs mixtures. (VirB11) virulence genes reduced from 3% in control samples to 2%, 1%, zero% in case of 1%, 2% & 3% concentrations respectively.

DISCUSSION

Recently herbal essential oils become more applicable for improvement of different food products taste and as natural preservatives in many food manufacturing due to their antibacterial, antifungal, anti-carcinogenic and antioxidant characters, (Bondi, et. al., 2017). The antimicrobial effect mainly different between a variety of herbs, almost herbs didn't studied enough to detect their effect against different microorganisms as antimicrobial substance. Many herbs essential oils has a synergistic effect when used in combinations (Swamy et al., 2016), such as coriander and thyme.

Effect of different coriander and/or thyme EOs concentration against *Campylobacter jejuni* in comparing with Amoxicillin in sensitivity test declared the different

inhibition zones on sensitivity test against *C. jejuni* using different concentrations of coriander EO and/or thyme EOs declared the completely negative effect of all concentration of coriander EO against *C. jejuni* while nearly absent of inhibition zone around the other concentrations of thyme EO. The mixture of coriander and thyme EO followed by narrower inhibition zone (about 3 cm) in diameter surrounded amoxicillin disc (the antibiotic of choice against *C. jejuni*). Nearly similar results obtained by (Ibrahim and El-shehawy, 2013)who showed that the inhibition percentage values ranged from 35.9 to 39.6 and 25.2 to 37.6% for thyme, at 0, 10, 20, 30 and 40% thyme respectively against gram negative bacteria when added to minced beef meat with pathogenic bacteria and stored at 4±1°C for 6 days.

Slightly lower results reported by Khatoon, et. al., (2014) in Pakistan who measured the inhibition zone of Ciprofloxacin (fluoroquinolone) about 1.61 cm against Campylobater jejuni. HyoBi et al., (2011) reported nearly similar results of Ciprofloxacin (fluoroquinolone) against Gram -ve bacteria in Korea. Al-Allaf et al., (2009)observed similar effect of Ciprofloxacin (fluoroguinolone) against Gram -ve bacteria in Iraq. In the other hand (Karami-Obsoo, 2010) studied the antimicrobial effect of thyme EO on gram -ve bacteria and reported positive inhibition effect of thyme against gram negative bacteria. Friedman et al., (2002) measured the minimum inhibitory concentration (MIC) of thyme extract against some Gram-negative bacteria which range about 3.5% - 4.5%. Higher results reported by Dolaz et al. (2002) and Nasar-Abbas & Kadir Halkman (2004) conducted the antimicrobial effect of thyme as highly effective against gram negative bacteria with lower inhibitory effect on Gram-positive. Inhibitory effects were exaggerated with increase in herbs extract concentrations. Luangtongkum, et. al., (2009) found about MIC against Campylobacter jejuni by Ciprofloxacin about $0.025 \mu g/ml$.

C. jejuni infect digestive tract of many domestic poultry spices and be more severe in chicks which called "enter-invasive transient diarrhea" resulting as watery diarrhea, focal hepatic necrosis, jejunum distention, focal hemorrhage or the absence of clinical signs. *C. jejuni* shaded after 2-3 weeks from bird infection through feces (Wagenaar *et. al.*, 2013 and Jørgensen *et al.*, 2002).

Effect of Different Concentrations of Coriander EO & Thyme EO and Their Mixture against Campylobacter jejuni the different reduction effect of different concentrations of coriander EO &/or thyme EO as following: The higher level of C. jejuni were observed on control (untreated) different chicken samples then C. jejuni level decreased gradually from 1% conc. Until reach the highest inhibition effect on 3% thyme EO treated. The mixture between both types of EOs specially when used by 3% concentration. The effect was nearly similar on both types of chicken products (chicken burger & chicken shawerma) as following; the numbers of colonies were about 10 colonies in all control samples while addition of 1%, 2%, 3% of coriander EO reduced the no. of colonies to; 9, 9, 8 respectively in chicken burger and 10, 9, 8 colonies respectively in chicken shawerma. The addition of 1%, 2%, 3% of thyme EO were more effective on reduction of the no. of colonies to; 9, 8, 6 respectively in chicken burger and 8, 7, 6 colonies respectively in chicken shawerma. The best results observed by mixing between both types of EOs by 1%, 2%, 3% concentration on the samples as following; 7, 5, 2 respectively in chicken burger and 8, 4, 2 respectively in chicken shawerma. Nearly similar results obtained by (Ercan and Ekrem, 2011 and Ibrahim & El-shehawy, 2013) who showed that the inhibition percentage values ranged from 35.9 to 39.6 and 25.2 to 37.6% for thyme, at 0, 10, 20, 30 and 40% thyme respectively against gram negative bacteria when added to minced beef meat with pathogenic bacteria and stored at 4±1°C for 6 days. Dorman and Deans, (2000) and Lambert et al., (2001) studied a lot of herbs EOs antimicrobial effect and concluded that thyme consider one of the widest spectrum antibacterial herb. These inhibition effect refers to the presence of the hydroxyl group at a different location on the phenolic ring which able to disintegrate the outer cell membrane of the Gram negative bacteria which allow releasing lip polysaccharides (LPS) and increasing the permeability of the cytoplasmic membrane to ATP. Ibrahim El-shehawv. (2013)detected that the antibacterial effect refer to its component of total phenolic and total flavonoids compounds. On the other hand; Delaquis et al., (2002), Duman et al., (2010) and Silva, et. al., (2011) reported weak antibacterial effect of coriander (Coriandrum sativum) essential oil against Gram-positive and Gram-negative bacteria due to its content of linalool which affect the bacterial cell membrane permeabilization and damage bacterial cell Rattanachaikunsopon & Phumkhachorn, (2010) indicated that coriander EO has bactericidal activity against Campylobacter jejuni. Trombetta et al., (2005) stated that coriander affect in Gram-negative bacteria, the outer membrane has an asymmetrical lipid distribution, with the phospholipids in the inner layer and polysaccharides, which confer a strong negative charge to the outer membrane, in the outer layer. Friedman et al.,

(2002) observed that during storage period, population of the pathogen in the negative control was lowest.

CONCLUSION

A lot of herbal plant uses not only as a food flavoring agent, but also as a food preservative to prevent bacterial spoilage of foods. Thyme and (thyme / coriander mixture) essential oils can be uses as natural preservatives in highly perishable food especially a protein-rich food type due to their antimicrobial effectiveness. Thyme and coriander EOs mixture can be used to stop the growth of *campylobacter jejuni* and some *C. jejuni* (*lam* & *VirB11*) virulence genes as Gram —ve bacteria especially in high concentration in vitro conditions and may be suitable for preventing the foodborne disease especially in highly perishable food. Further research needed for study and enhancement the application of other herbs essential oils.

REFERENCES

- Al-Allaf MAH, Al-Rawi AMM, Al-Mola AT. (2009): Antimicrobial activity of lactic acid bacteria isolated from minced beef meat against some pathogenic bacteria. Iraqi J Vet Sci., 115-117.
- American public health association (APHA), (1992). Compendium of methods for the microbiological examination of food 4th Ed. APHA technical committee on microbiological method for foods, Washington D.C.USA.
- American public health association (APHA), (2002): Compendium of methods for the microbiological examination of food 4th Ed. APHA technical committee on microbiological method for foods, Washington D.C.USA.
- AOAC (2005): Official Methods of Analysis, 18th Ed. Association Official Analytical Chemists, Arlington, Virginia, USA.
- Banes-Marshall L, Cawley P, Phillips CA (2001). In vitro activity of Melaleuca alternifolia (tea tree) oil against bacterial and Candida spp. isolates from clinical specimens. Br J Biomed Sci 58, 139–145.
- Berrang ME, Buhr RJ, Cason JA, Dickens JA (2001): Broiler carcass contamination with Campylobacter from feces during defeathering. J Food Prot 64, 2063–2066.
- Bondi M, Laukova A, Neiderhausern S, Messi P, Papadopoulou C (2017): natural preservatives to improve food quality and safety. Journal of food quality: 3 online: http/:doi.org/10.1155/2017/1090932.
- Chelebi NA, Bazzaz JNA, Yakub NY, Bazzaz AA, Hammad GR (2015): Heavy metal residues in frozen chicken meat consumed within Erbil province. Merit research journal of medicine and medical science. 3(11): 517-520.
- Dasti Ji, Tareen Am, Lugert R, Zautner Ae, Gross U (2003): Campylobacter jejuni: A brief overview on pathogenecity-associated factors and disease-mediating mechanism. International Journal of Medical Microbiology 300: 205–211.
- Datta S, Niwa H, Itoh K (2003): Prevalence of 11 pathogenic genes of Campylobacter jejuni by PCR in strains isolated from humans, poultry meat and broiler and bovine faeces. Journal of Medical Microbiology 52, 345–348.
- Delaquis PJ, Stanich K, Girard B, Mazza G (2002): Antimicrobial activity of individual and mixed fractions of dill, cilantro, coriander and eucalyptus essential oils. Int J Food Microbiol 74, 101–109.
- Dolaz M, Golcu A, Kevser Dagci E, Serin S (2002): Antimicrobial activities of Sicilian sumach (Rhus coriaria). In Proceedings of ICNP , Trabzon, Turkey, pp. 79–82.
- Dorman, H. J. D. and Deans, S. G. (2000): Antimicrobial agents from plants: antibacterial activity of plant volatile oils. Journal of Applied Microbiology 88: 308-316.

- Duman AD, Telci I, Dayisoylu KS, Digrak M, Demirtas I, Alma MH (2010): Evaluation of bioactivity of linalool-rich essential oils from Ocimum basilucum and Coriandrum sativum varieties. Nat Prod Commun 5, 969–974.
- El-Dosoky HF, Sheheen SM, Ramadan AH (2018): Bacterial hazards of chicken shawerma sandwiches. Assuit veterinatry medical journal, 64 (157): 154-162.
- Ercan, B. and Ekrem, K.(2011): Evaluation of reducing power and radical scavenging activities of water and ethanol extracts from sumac (Rhus coriaria L.) Food Research International 44 2217–2221
- Friedman M, Henika RP, Mandrell ER. (2002): Bactericidal activities of plant essential oils and some of their isolated constituents against Campylobacter jejuni, Escherichia coli, Listeria monocytogenes, and Salmonella enterica. J. Food Protect. 65:1545-1560.
- Graph Pad Instant (2009): GraphPad Instant Software, Inc.
- Grieve M (2011): "Thyme. A Modern Herbal". botanical.com (Hypertext version of the 1931 ed.).
- Hassanin FS, Hassan MA, Mohmoud AM, Mohamed EA (2014): Heavymetal residue in some chicken meat products. Benha Vet. Medicaljournal. 27(2): 256-263.
- HyoBi K, Baek H, Lee S, Jang Y, Jung S, Kim A, Choe N (2011): Prevalence and antimicrobial resistance of Salmonella spp. and Escherichia coli isolated from pigs at slaughterhouses in Korea. Afr J Microbiol., 5: 823-830.
- Ibrahim FY, El-Shehawy Sh M (2013): The antimicromial and antioxidant effect of aquous thyme and sumac extracts in refergirated minced beef meat. J. Product. & Dev., 18(1): 23-35.
- Jørgensen F, Bailey R, Williams S, Henderson P, Wareing R (2002): Prevalence and numbers of Salmonella and Campylobacter spp. on raw, whole chickens in relation to sampling methods. Int J Food Microbiol 76(1-2): 151-164.
- Karami-Osboo R, Khodaverdi M, Ali-Akbari F (2010): Antibacterial Effect of Effective Compounds of Satureja hortensis and Thymus vulgaris Essential Oils against Erwinia amylovora. J. Agr. Sci. Tech. 12: 35-45.
- Khatoon F, Fatima A, Shahzad KA, Iftikhar F, Siddique K, Qasim M, Younis M, Butt, Sh M, Qazi1 M (2014): Antibiotic sensitivity of different fluoroquinolones and aminoglycosides against milk and beef bacterial isolates. Science letters journal. 2 (1): 19-23.
- Korsak D, Dzierzanowska-Fangrat K, Popowskip J, Rozynek E (2004): Incidence of the virulence markers iam in Campylobacter jejuni and Campylobacter coli strains isolated from poultry carcases. Rocz Panstw Zakl Hig, 55:307-312.
- Lambert RJW, Skandamis PN, Coote PJ, Nychas GJE (2001): A study of the minimum inhibitory concentration and mode of action of oregano essential oil, thymol and carvacrol. Journal of Applied Microbiology, 91, 453–462. doi: 10.1046/j.13652672.2001.01428.x.
- Luangtongkum, T.; Jeon, B.; Han, J.; Plummer, P.; Logue, C. M. and Zhang, Q. (2009): Antibiotic resistance in *Campylobacter*: emergence, transmission and persistence. Future Microbiol. 4(2): 189–200.
- Nasar-Abbas SM, Kadir Halkman A (2004): Antimicrobial effect of water extract of sumac (Rhus coriaria L.) on the growth of some foodborne bacteria including pathogens. International J. Food Microbiology, 97, 63–69
- Nuijten J, Van Den Berg J, Formentini I, Van Der Zeijst A, Jacobs A Dna (2000): rearrangements in the flagellin locus of an flaA mutant of Campylobacter jejuni during colonization of chicken ceca. Infect Immun 68: 7137–7140.
- Oulkeir S, Aghrouch, M, Mourabit F, Dalha F, Graich H, Amouch F, Ouzaid K, Moukale A, Chadi S (2017): Antibacterial activity of essential oils extracts from cinnamon, thyme, clove and geranium against a gram negative and gram positive pathogenic bacteria. Journal of diseases and medicinal plants. 3(2): 1-5.

- Pierce A (1999): American Pharmaceutical Association Practical Guide to Natural Medicines. New York: Stonesong Press. P. 338–340.
- Quinn PJ, Carter ME, Markey BK, Carter G (1994): Clinical Veterinary Microbiology, Mosby yearbook Europe Ltd.
- Ramsewak RS, Muraleedharan NG, Stommel M, Selanders L (2003). "In vitro antagonistic activity of monoterpenes and their mixtures against 'toe nail fungus' pathogens". Phytotherapy Research. 17 (4): 376–379. doi:10.1002/ptr.1164. PMID 12722144.
- Rattanachaikunsopon P, Phumkhachorn P (2010): Potential of coriander (Coriandrum sativum) oil as a natural antimicrobial compound in controlling Campylobacter jejuni in raw meat. Biosci Biotechnol Biochem 74, 31–35.
- Scallan E, Hoekstra RM, Angulo FJ, Tauxe RV, Widdowson MA, Roy SL, Jones JL, Griffin PM (2011): Foodborne illness acquired in the United States--major pathogens. Emerg Infect Dis. 17(1):7-15.
- Schonfeldt HC, Gibson N (2008): Changes in the nutrient quality ofmeat in an obesity context; Meat Sci.,80: 20-27.
- Silva F, Ferreira S, Queiroz J, Domingues FC (2011): Coriander (Coriandrum sativum L.) essential oil: its antibacterial activity and mode of action evaluated by flow cytometry. Journal of medical microbiology, 60: 1479-1486.
- Swamy MK, Akhtar MS, Sinniah UR (2016): Antimicrobial properties of plant essential oils against human pathogens and their mode of action: an updated review. Hindawai publishingcorporation: 21. Online: http://dx.doi.org/10.1155/2016/3012462.
- Thanissery R, Katharion S, Smith DP (2014): Rosemary oil, clove oil, and a mix of thyme-orange essential oils inhibit Salmonella and Campylobacter in vitro. J. Appl. Poult. Res. 23:221–227 http://dx.doi.org/ 10.3382/japr.2013-00888.
- Trombetta D, Castelli F, Sarpietro MG, Venuti V, Cristani M, Daniele C, Saija A, Mazzanti G, Bisignano G (2005): Mechanisms of antibacterial action of three monoterpenes. Antimicrob. Agents Chemother. 49:2474–2478.
- Wagenaar A, French P, Havelaar H (2013): Preventing Campylobacter at the source: why is it so difficult? Clin Infect Dis. 2013; 57(11):1600-6.
- Wieczorek K, Szewczyk R, Osek J (2012): Prevalence, antimicrobial resistance, and molecular characterization of Campylobacter jejuni and Campylobacter coli isolated from retail raw meat in Poland. Veterinarni Medicina. 57(6):293-299.